Flexible set up.



Some tips

- 1. Ask your students to set up the room by referencing the layout number
- 2. Consider sharing with your students your preferred layout before class and ask them to begin to arrange the rooms when they arrive
- 3. Use these suggestions to help plan your classroom activities or let them inspire you to come up with your own ideas

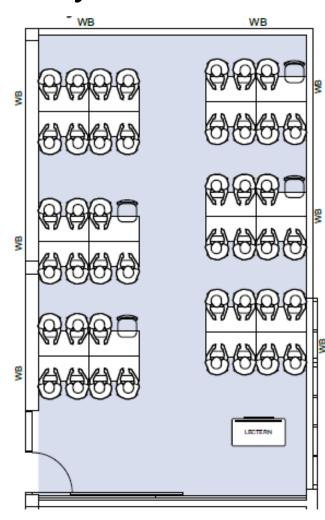
Learning Environments welcomes your feedback:

learningenvironments@unsw.edu.au

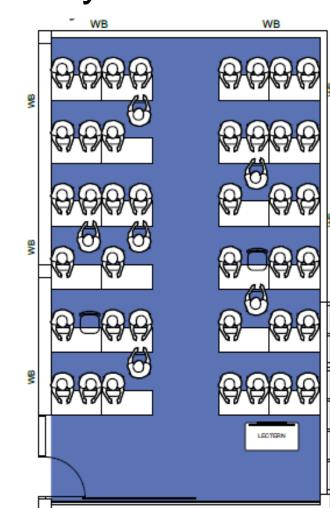
Explore more of our Teaching Resources
Scan here:



Layout 1



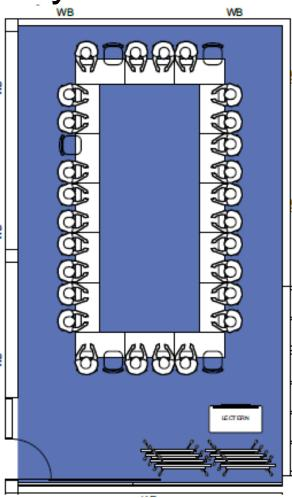
Layout 2



Layout 3



Layout 4



Layout 5

